

JustGo Clubs Sign-up

User Guide for JustGo

What's inside?



- What is JustGo for Clubs?
- o How do I find out more about what it can do for me?
- How do I sign-up to the JustGo free trial?
- How do I upgrade to continue using JustGo for Clubs?
- What do after I have signed up?

What is JustGo for Clubs?



Why should you JustGo?

JustGo is our powerful yet simple-to-use software that simplifies the way your work, reduces your administration and unifies your whole community. No matter your club size, you can benefit JustGo and get back to what you love quicker than ever before.





What can JustGo really do for me?

In the simplest terms, JustGo allows you to collect your membership fees, sell tickets to your events & courses, communicate directly and automatically with your members, stay on top of your finances and much more.

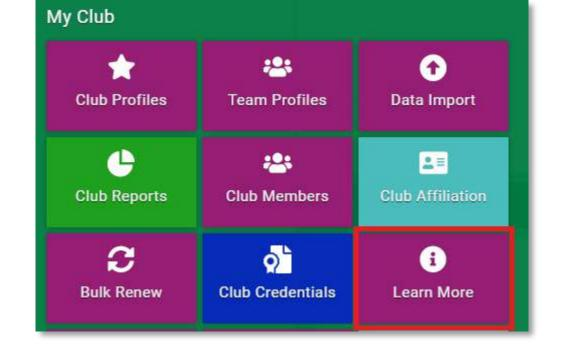
How do I find out more about what it can do for me?



From the Menu, under the My Club section, you will find the Learn More tile.

This provides information on what JustGo features are available.

On clicking Learn More, you will find information to understand more about the JustGo features and how you go about sign-up.



Introduction Learn More Features Pricing Overview

How do I sign-up to JustGo?



From the Learn More tile, under the Pricing Overview option, you will see the JustGo packages available.

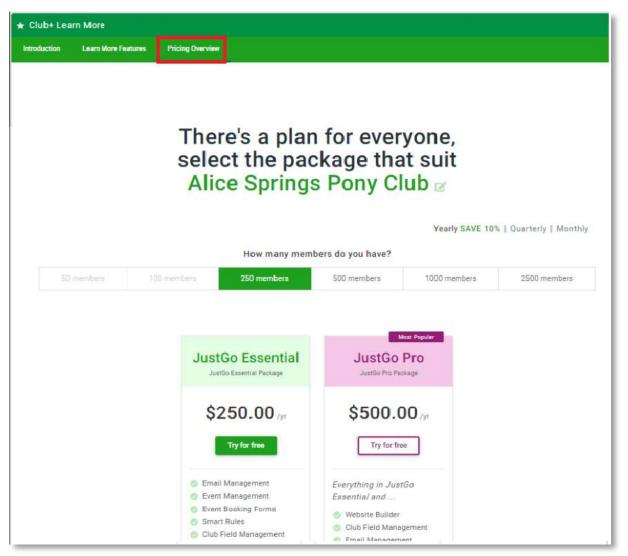
Clubs should select the JustGo Essential Yearly package for 250 members (irrespective of the number of members your club has). This package will be fully paid for by PCA.

You do have the option to upgrade to JustGo Pro and you will simply pay the difference.

The display price is JustGo's standard price, but PCA clubs will be issued with a Discount Code to obtain 100% discount.

Select





How do I sign-up to JustGo?



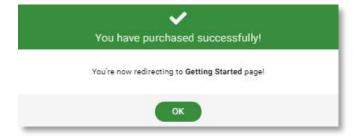
After selecting Try for Free, you will need to complete your contact and club details.

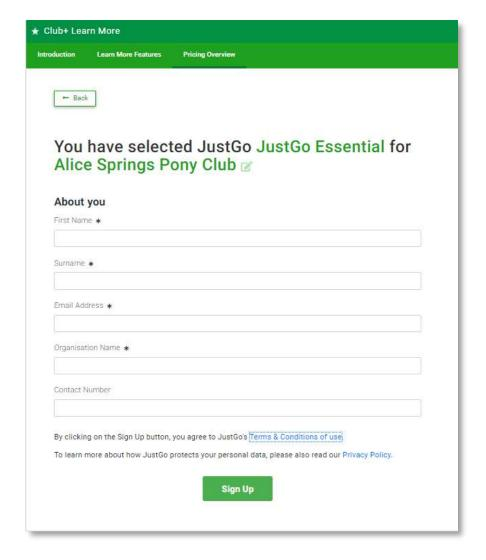
Click on



Congratulations, you are now enjoying a 14 day free trial of JustGo!

You will be redirected to the Getting Started page where you will discover more about the new features you have.



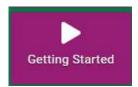


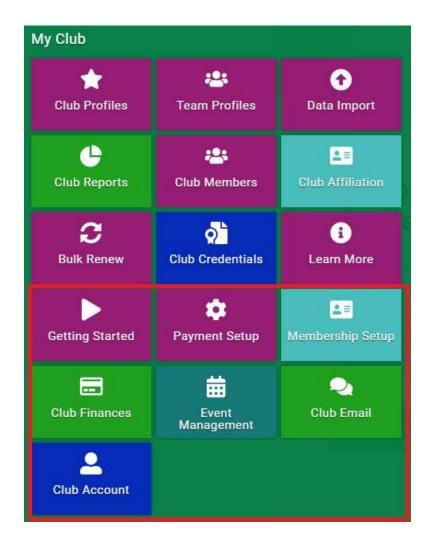
Start using JustGo for Clubs?



New menu options will appear immediately after signing up to JustGo.

For more information on what options are available, the Getting Started explains the new features..





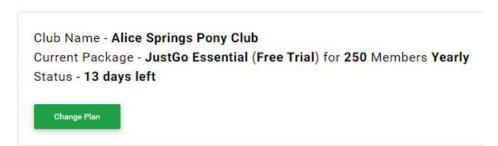
How do I upgrade to continue using JustGo for Clubs?



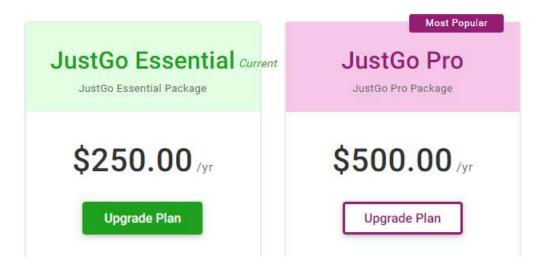
From the Menu, select Upgrade Club



For your club, it will tell you how long you have on your free trial. Upgrade by clicking on Change Plan.



Select Upgrade Plan on the package you wish to continue with.



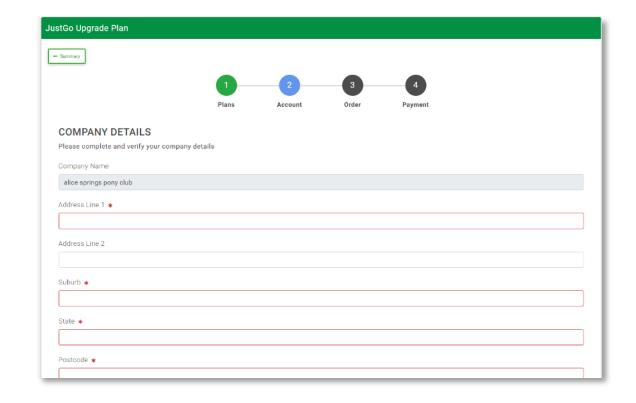
Complete the sign-up forms



The sign-up process is a 4 step process.

Complete each section in turn.





Complete the sign-up forms



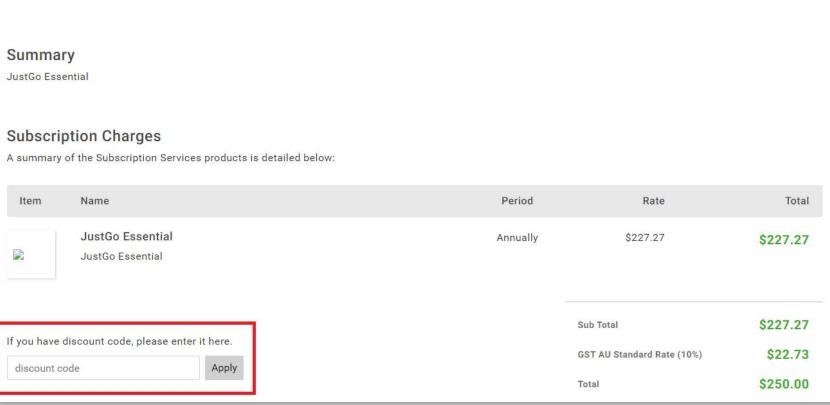


On the Order page, make sure you enter the Discount Code:

000152-HJ4PM2LIIX

This code will provide a \$250 discount which will mean your club will not have to pay for the JustGo subscription.

You still need to provide your banking or card details to cover any dispute charges that may arise during the use of the payment provider.



What do I do after sign-up?



From the Menu, under the My Club section, you will see all the new club tiles available to you.

You will need to:

- Update your Club Profile
- Complete Payment Set-up
- Check and activate your club Memberships
- Set-up Email templates
- Invite your members to renew their membership

